

STATE OF NORTH CAROLINA DEPARTMENT OF TRANSPORTATION

PAT MCCRORY GOVERNOR ANTHONY J. TATA Secretary

March 15, 2013

Addendum No. 1

Contract No.: DA00152 TIP No.: N/A WBS No.: 43652.3.1

Rehab to Existing Emergency Ferry Ramp at Stumpy Point in Dare County.

To Whom It May Concern:

Reference is made to the proposal previously furnished for this project.

The following revisions have been made to the proposal:

Page No. 74, "Hydraulic Power Unit (HPU)," has been revised to change the OD tubing size." Please void the existing Page No. 74 in the proposal and staple revised Page No. 74 thereto.

Page No. 80, "Electrical Specifications," has been revised to change the amperage of the shore power receptacle from 60 amp to 200 amp. The Ferry power receptacle has been designated as PAULUHN type 6009B-250, **no substitutions allowed**. Please void the existing Page No. 80 in the proposal and staple revised Page No. 80 thereto.

Page No. 80A, "Existing Electrical Service Upgrade," has been included. Please include Page No. 80A in the proposal.

Plan Sheet S-11 & S-12 "Dolphin Details" has been revised to change the proposed ³/₄" galvanized steel wire rope, located at the bottom portion of the dolphin, to ¹/₂" stainless steel wire rope. Please void the existing Plan Sheet S-11 & S-12 "Dolphin Details" in the proposal and staple revised Plan Sheet S-11 & S-12"Dolphin Details" thereto.

Plan Sheet "Electrical Layout" has been revised to clarify rigid conduit to be PVC and remove extraneous callout. Please void the existing Plan Sheet "Electrical Layout" in the proposal and staple revised Plan Sheet "Electrical Layout" thereto.

Plan Sheet "Control Pendant Detail" has been revised to eliminate the traffic gate control pendant. Please void the existing Plan Sheet "Control Pendant Detail" in the proposal and staple revised Plan Sheet "Control Pendant Detail" thereto.

Sincerely,

W. B. Hore

W. B. Hobbs, PE Division Project Manager

WBH/ces Attachment

cc: S. D. Baker, PE G. A Byrum, PE R.W. Midgett, PE J. S. Abel, Jr. D. H. Stallings

113 Airport Drive, Suite 100 Edenton, NC 27932 Phone (252) 482-1850, Fax (252) 482-8722

D (0.049'

(0.07)

Case Material		Stainless steel
Case Diameter	2-1/2"	
Max Temp		60°C
Connection		1⁄4" NPT
Accuracy		2.5%

REVISED 3/15/13

THE FOLLOWING IS A LIST OF OTHER REQUIRED COMPONENTS WHICH ARE NOT AN INTEGRAL PART OF THE HPU:

<u>Hydraulic Cylinders:</u> The hydraulic cylinders shall be all stainless steel, NPTF ports, lip sealed piston, fixed NFPA MP1 cap clevis, cushioned both ends, large male unified rod end thread, Model Number 3.250CBBSHLU18AC72.000 by Parker, or approved equal.

Bore Stroke Mounting Style Rod Size Stop Type Piston Seals Rod Material Rod End Style	3 1/4" 72" MP 1 1 3/8" diameter 1" Lip Type 316 Stainless steel 8 - Large Male
Pressure	3,000 psi
Eye Bracket and	Pin
Thread Size Pin Size 1"	7/8" -14
Load Rating Material Stainles	12,200 lbs ss Steel
Rod End Clevis	Bracket and Pin
Thread Size Pin Size 1.375"	1-1/4" - 12 3/4" O
Load Rating	18,850 lbs
Material	Stainless Steel
Tubing	
Nominal Size (W	Vall Thickness) $\sqrt{\frac{1}{2}}$ OD (0.49") $\frac{3}{4}$ " OD (0.72")

Material

Rockwell Hardness Rating

3,000 psi

Mil Specs 8808

Adaptors

Nominal Size1/2" and 3/4"Type Connection 37 degree JICMaterialStainless steelRating3,000 psiNote: Terminations are to be made with manufacturer procedures and equipment

Flexible Hose

Flexible high pressure hose shall be used to connect hard mounted stainless steel tubing to the hydraulic hoist cylinders and power unit.

Stainless steel seamless tubing ASTM A-269,

80 HRB or less for use w/ 37 degree JIC adaptors

Nominal Size ¹/₂" and ³/₄" Material Stainless steel braid with outer non-metallic sunlight resistant Outer jacket

REVISED 3/15/13

Wire and Cable

All wire for this project shall be copper with type THWN or XHHW insulation rated 600 volts. All wire shall be UL listed and labeled, and catalog cuts are to be submitted for approval for all sizes and types.

All wire used in the hoist electrical system shall be 19 strand copper with THWN insulation. Control wiring shall be #14 AWG stranded and the motor conductors shall be #8 AWG. All terminations shall use a NEC approved method for terminating stranded conductors.

Shore Power Receptacle

One 200 amp shore power receptacle shall be installed for powering the ferry vessels from shore power at the new ramp. Provide necessary equipment including conduit, wiring, miscellaneous fittings, and stainless steel hardware. Receptacle shall be housed in a NEMA 4X box and shall be fully compatible with Ferry Division existing portable power cords. Receptacle shall be Russell and Stoll, catalog number #DBRS251620000, 3 phase Y 120/208, 200 Amps, no substitutions allowed. Contractor shall confirm specific plug type with Ferry Division personnel.

Ferry Power Receptacle

Provide a receptacle compatible with existing Ferry Division portable power cord plug for providing ferry vessel power to operate the new ramp HPU through a transfer switch in the event of commercial power failure. The new receptacle shall be located near the new ferry ramp as determined by Ferry Division personnel on site. The new receptacle with cast marine brass housing/box with weatherproof cover. Receptacle shall be PAULUHN type 6009B-250, no substitutions allowed. Confirm receptacle type/catalog number with Ferry Division prior to purchasing.

Messenger System

A messenger system is to be installed from the bulkhead cap to the ferry ramp lift structure as shown on the plans at the two ramp locations. The messenger is to be terminated at a ³/₄" hot dipped galvanized eye bolt at each end. The eye bolt at the bulkhead end is to be set in a stainless steel anchor. The eye bolt at the "H" pile is to be through bolted. The messenger cable is to be terminated at the eye bolts using a reliable 3/8" strand vise.

The messenger cable is to be copperweld 3/8 inch. Due to the large minimum quantity required to purchase this cable, the necessary lengths will be furnished to the contractor by NCDOT for installation. A 30-working-days-notice should be given to the Resident Engineer prior to needing the cable on the job site.

A 1 ¹/₂ inch non-metallic flexible conduit will be supported from the messenger with copperweld cable rings on 2 foot centers. These rings will also be furnished to the contractor by NCDOT for installation.

Magnetic Combination Motor Starters

A combination magnetic starter is to be furnished for the new hydraulic pump for the ramp lift system. The starter enclosure is to be constructed of stainless steel with an electropolished finish with a NEMA rating of 4. The starter is to be rated 5 horse power at 208-230 VAC Single phase. The starter is to contain a fusible disconnecting device rated 60 amps with two fuses. The coil voltage for the magnetic starter is to be rated 120 VAC. Thermal overloads sized for the full load amperage taken from the nameplate of the pump motor are to be installed. All Conduit entrances are to be made in the bottom of the enclosure using approved corrosion resistant watertight hubs.

REVISED 3/15/13

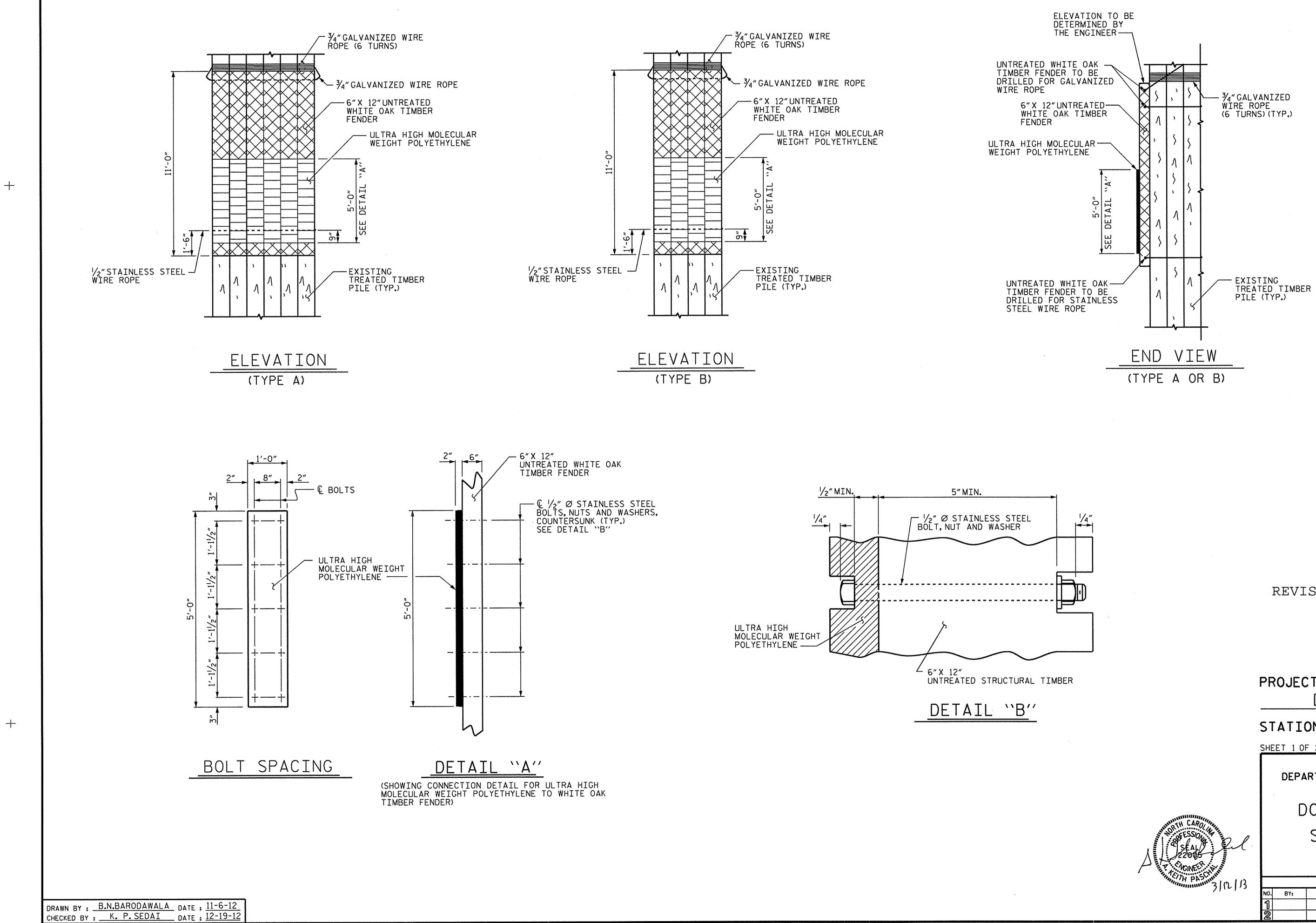
Ferry Hydraulic System Transfer Switch

A manual transfer switch shall be provided for power the new ramp HPU from ferry vessel power during commercial power outages. The manual transfer switch shall be a two pole double throw safety switch, rated 100 amps at 240 volts, in a NEMA 4X enclosure. The new transfer switch shall be mounted on the same frame adjacent to the HPU motor starter.

Existing Electric Service Upgrade

The existing single phase electric service shall be upgraded to a 400 amp, 120/208 volt, 3-phase, 4-wire grounded service. This upgrade work shall include the following:

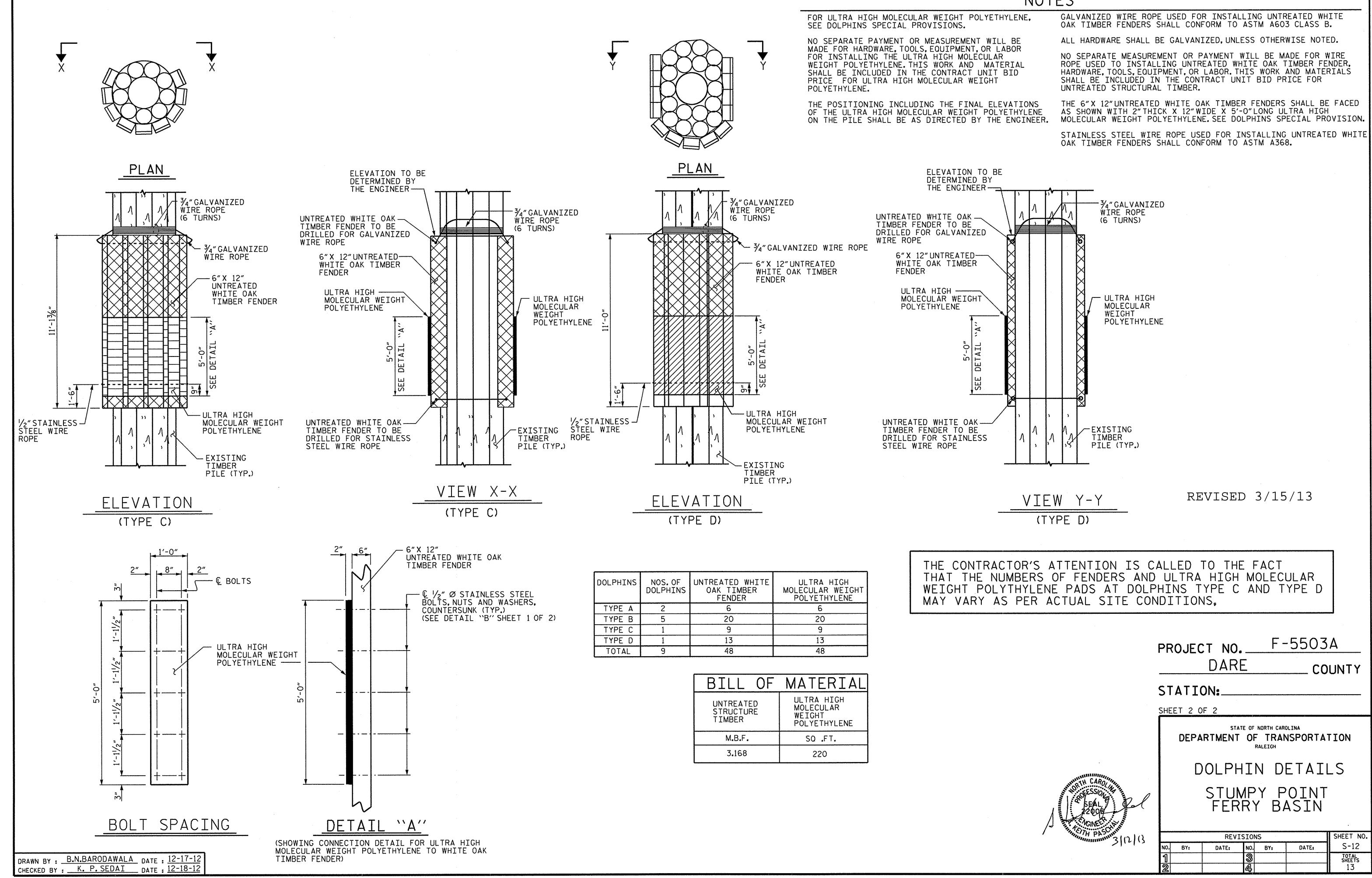
- New pressure treated service pole, new service conductors, new metering equipment and cabinet(s), new 400 amp 3-pole service disconnect circuit breaker in NEMA 4X enclosure, new 200 amp 2-pole circuit breaker in NEMA 4X enclosure to feed existing electrical circuits, and new electrical equipment rack adjacent to new service pole. Electric equipment rack shall consist of stainless steel Unistrut (or similar) cross members mounted on 4x6 wooden posts sunk no less than four feet into the ground. Wooden posts shall be pressure treated for insect resistance, and all hardware shall be stainless steel. Specific location to be subject to approval at site by NCDOT Ferry Division personnel.
- 2. Crushed stone topping, 4 inches deep, extending four feet in front, two feet behind, and two feet beyond each end of equipment rack.
- 3. Direct buried feeder, 200 amp capacity, in PVC schedule 40 conduit no smaller than 2-inch diameter, from new service equipment frame to existing electrical panel.
- 4. Grounding of new service equipment using two 5/8 x 10-ft copper clad ground rods, one located near each wooden post.
- 5. Contractor shall coordinate with electric utility company, and shall include all costs and charges from the electric utility company in the bid price for this work. All metering equipment shall comply with the requirements, rules and regulations of the electric utility company.



12-MAR-2013 14:06 S:\DPG1\Keith\Ferry\Stumpy Point and Rodanthe\BBarodawala\Stumpy Point.dgn kpaschal

REVISED 3/15/13

	PROJEC	CT NO. DARE		F -	·5503 co	A UNTY
	STATI(
	DEPA		OF	IORTH CARC TRAN ALEIGH		TION
	D	OLPH	IN	1 D	εταιι	_S
A SEAL A CONNECTION		STUN FER	1Ρ` RY	Y P BA	OINT ASIN	
HIP CONFECTION		REVIS	SIONS	5		SHEET NO.
	NO. BY:	DATE:	NO.	BY:	DATE:	S-11
	า 2		3 4			TOTAL SHEETS 13



¹²⁻MAR-2013 14:06 S:\DPG1\Keith\Ferry\Stumpy Point and Rodanthe\BBarodawala\Stumpy Point.dgn

.

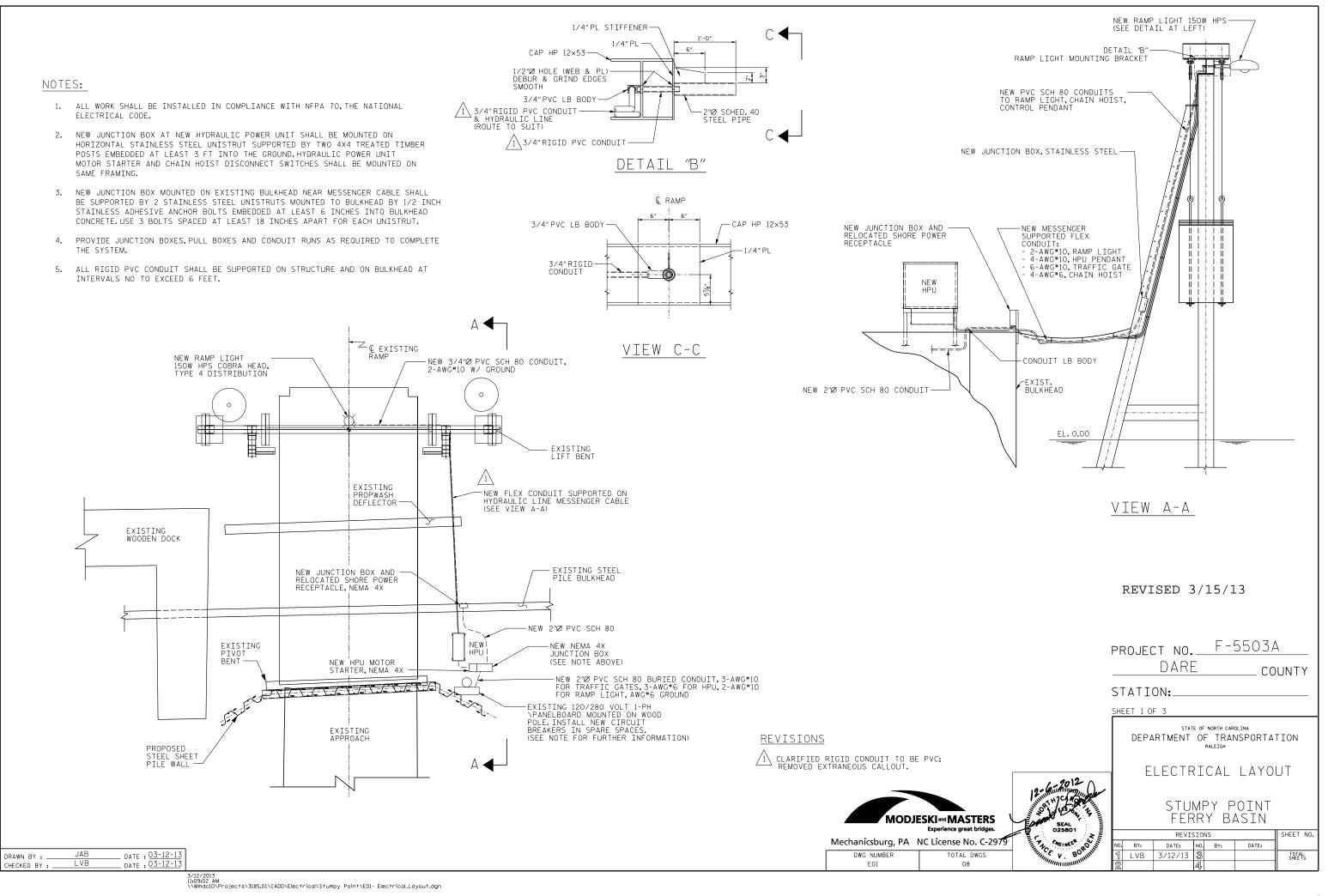
•

+-

DOLPHINS NOS. OF DOLPHINS		UNTREATED WHITE OAK TIMBER FENDER	ULTRA HIGH MOLECULAR WEIGHT POLYETHYLENE	
TYPE A	2	6	6	
TYPE B	5	20	20	
TYPE C	1	9	9	
TYPE D	1	13	13	
TOTAL	9	48	48	

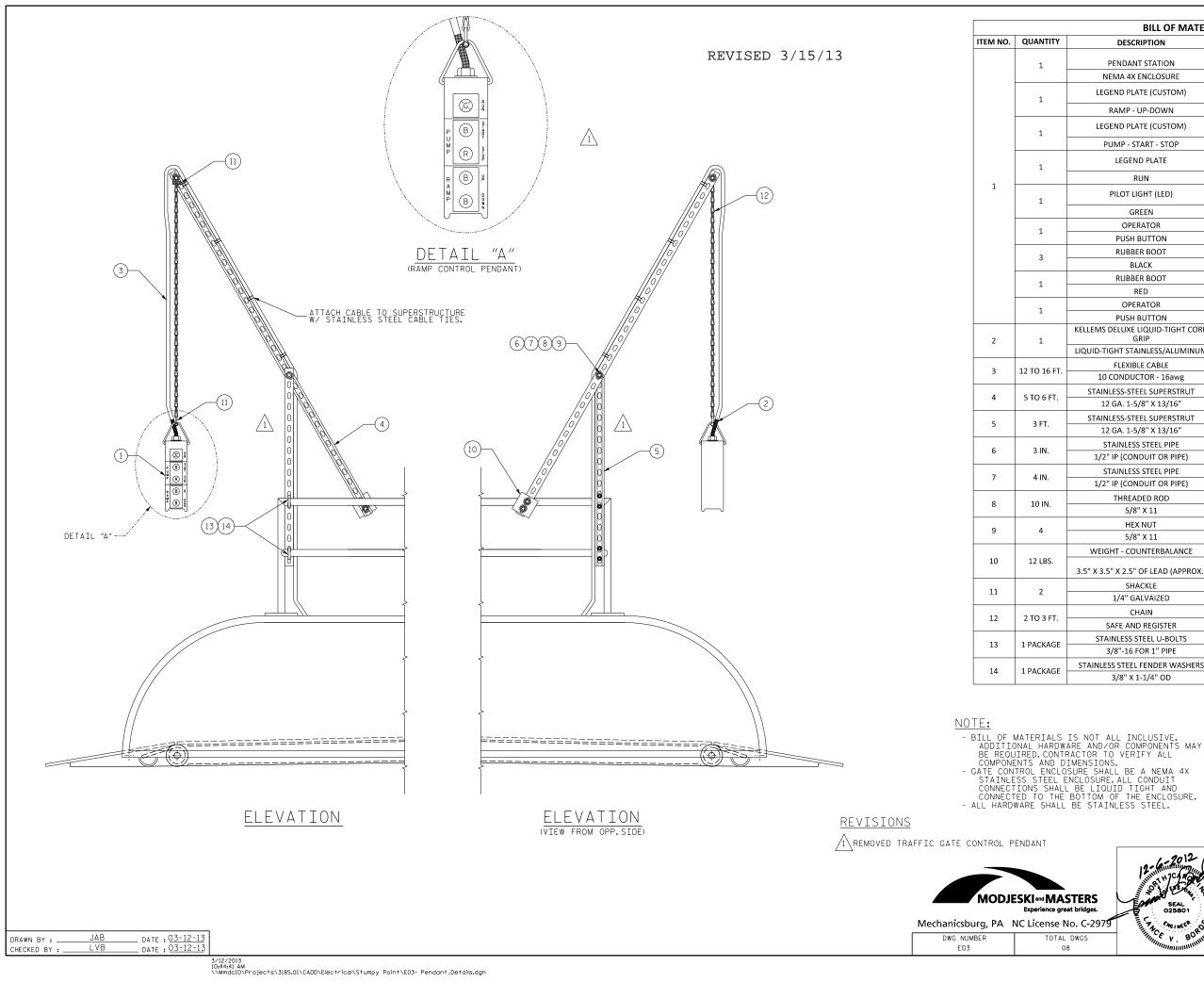
BILL OF	MATERIAL		
UNTREATED STRUCTURE TIMBER	ULTRA HIGH MOLECULAR WEIGHT POLYETHYLENE		
M.B.F.	SQ .FT.		
3.168	220		

NOT	ES
IYLENE,	GALVANIZED WIRE ROPE USED FOR INSTALLING UNTREATED WHITE OAK TIMBER FENDERS SHALL CONFORM TO ASTM A603 CLASS B.
L BE	ALL HARDWARE SHALL BE GALVANIZED, UNLESS OTHERWISE NOTED.
ABOR ERIAL BID	NO SEPARATE MEASUREMENT OR PAYMENT WILL BE MADE FOR WIRE ROPE USED TO INSTALLING UNTREATED WHITE OAK TIMBER FENDER, HARDWARE, TOOLS, EQUIPMENT, OR LABOR. THIS WORK AND MATERIALS SHALL BE INCLUDED IN THE CONTRACT UNIT BID PRICE FOR UNTREATED STRUCTURAL TIMBER.
VATIONS ETHYLENE ENGINEER.	THE 6"X 12"UNTREATED WHITE OAK TIMBER FENDERS SHALL BE FACED AS SHOWN WITH 2"THICK X 12"WIDE X 5'-O"LONG ULTRA HIGH MOLECULAR WEIGHT POLYETHYLENE.SEE DOLPHINS SPECIAL PROVISION.
	STAINLESS STEEL WIRE ROPE USED FOR INSTALLING UNTREATED WHITE OAK TIMBER FENDERS SHALL CONFORM TO ASTM A368.



+

+



+

+

DESCRIPTION	MANUFACTURER	PART NUMBER
		CLASS 9001
PENDANT STATION	SQUARE D	
NEMA 4X ENCLOSURE		TYPE SKYP4
LEGEND PLATE (CUSTOM)	SQUARE D	CLASS 9001
RAMP - UP-DOWN		TYPE SKN299
LEGEND PLATE (CUSTOM)	SQUARE D	CLASS 9001
PUMP - START - STOP	SQUARE D	TYPE SKN299
LEGEND PLATE		CLASS 9001
RUN	SQUARE D	TYPE SKN124
PILOT LIGHT (LED)	SQUARE D	CLASS 9001
GREEN		TYPE SKP38LGG9
OPERATOR	SQUARE D	CLASS 9001
PUSH BUTTON		TYPE SKRU-1
RUBBER BOOT	SQUARE D	CLASS 9001
BLACK		TYPE KU-1
RUBBER BOOT	SQUARE D	CLASS 9001
RED		TYPE KU-2
OPERATOR	SQUARE D	CLASS 9001
PUSH BUTTON KELLEMS DELUXE LIQUID-TIGHT CORD		TYPE SKRU-10
GRIP	KELLEMS	07401017
FLEXIBLE CABLE		
10 CONDUCTOR - 16awg	A.I.W. CORP	16awg-10c-SOOW
STAINLESS-STEEL SUPERSTRUT	THOMAS & BETTS	A-1200-HS-SS
12 GA. 1-5/8" X 13/16"		
STAINLESS-STEEL SUPERSTRUT 12 GA. 1-5/8" X 13/16"	THOMAS & BETTS	A-1200-HS-SS
STAINLESS STEEL PIPE 1/2" IP (CONDUIT OR PIPE)	VARIOUS	N/A
STAINLESS STEEL PIPE		
1/2" IP (CONDUIT OR PIPE)	VARIOUS	N/A
THREADED ROD		
5/8" X 11	VARIOUS	N/A
HEX NUT		
5/8" X 11	VARIOUS	N/A
WEIGHT - COUNTERBALANCE	CUT TO SUIT, DRILL AND TAP	LEAD
3.5" X 3.5" X 2.5" OF LEAD (APPROX.)	TWO 5/16" MOUNTING HOLES	INGOT
SHACKLE		
1/4" GALVAIZED	VARIOUS	N/A
CHAIN		3601T38
SAFE AND REGISTER	VARIOUS	(MCMASTER-CARR
STAINLESS STEEL U-BOLTS		8896T56
3/8"-16 FOR 1" PIPE	VARIOUS	(MCMASTER-CARR
STAINLESS STEEL FENDER WASHERS		90313A114
3/8" X 1-1/4" OD	VARIOUS	(MCMASTER-CARR
		F-550
	PROJECT NO	1 000.
	FRUJECI NU.	

DARECOUNTY
STATION:
SHEET 3 OF 3
STATE OF NORTH CAROLINA DEPARTMENT OF TRANSPORTATION RALEIGH
CONTROL PENDANT DETAILS
STUMPY POINT

	FERRY BASIN						
N				SHEET NO.			
0	NO.	BY:	DATE:	N0.	BY:	DATE:	
C. Manual Street	1	LVB	3/12/13	3			TOTAL SHEETS
	2			4			

SEAL 025801

- MOINEEP